
Starter

Welcome to A Level Photography

ANSWER THE QUESTIONS BELOW:

- □ Why have I chosen to consider photography as one of my A Levels?
- ☐ What is my biggest interest/ hobby?
- ☐ What skills would I be most excited to learn?





- ☐ ...What will I cover in A Level Photography?
- ...How can I show my creativity with two practical activites?

Core Expectations for Every Lesson

- 1. Attend lessons on time and in professional attire
- 2. Be prepared for each lesson by ensuring you bring the appropriate equipment
- 3. Ensure all work is organised in the appropriate section of your subject folder
- 4. All deadlines must be met to avoid a 6 week "Risk of Failure" program
- 5. Respect the classroom, Replace chairs, Rubbish in bins
- 6. Speak to ALL members of the HT community with respect
- 7. No mobile phones/ear pods to be used in lessons or around the school
- 8. Starters are to be completed in silence
- 9. Be proactive and not reactive
- 10. Expect to work harder than you ever have before



- ☐ ...What will I cover in A Level Photography?
- ☐ ...How can I show my creativity with two practical activites?

WORK SHOWCASE









ACTIVITY

https://www.youtube.com/watch?v=qo4E3NE5-80&list=PLi6XEdI2dakn0XMfVeTidqy2-CcmscEjf&index=6


You have 10 minutes to:

- Watch the video take notes!
- > In pairs take a camera
- ➤ Take a selection of images using leading lines
- ➤ Be creative and think outside the box!



- \mathbb{H}
- ☐ ...What will I cover in A Level Photogr
 - ...How can I show my creativity with t










- ☐ ...What will I cover in A Level Photography?
- ☐ ...How can I show my creativity with two practical activites?

What is A Level Photography?

A01 AO2 AO3 AO4 Develop ideas through sustained and focused investigations Explore and select appropriate resent a personal, informed and meaningful response that realises Record ideas, observations and insights relevant to intentions ormed by contextual and other sources, demonstrating analytical resources, media, materials, techniques intentions and, where appropriate, makes connections between reflecting critically on work and progress. and critical understanding. and processes, reviewing and refining ideas as work develops. visual and other elements. **DEVELOP OUTCOMES** RESEARCH, BE **EXPLORE.** TAKE PHOTOGRAPHS, **USE TECHNICAL** AND IDEAS, MAKE IT **INSPIRED, DEVELOP,** EXPERIMENT, **YOUR OWN - THERE INVESTIGATE, MAKE** REFINE, DEVELOP, SKILLS, PLAN, **IT PERSONAL! TECHNIQUES REFLECT, PROGRESS ARE NO LIMITS!**











What is covered during A Level Photo? **YEAR 12:**

- Technical beginnings Learn everything you need to know!
- Visual elements formal elements, compositions
- Technical elements shutter speed, aperture, iso
- Darkroom understanding and experimentation
- Parsona Investigation selection of own project
 - theme/title 60%
- ❖ Personal Investigation selection of own project theme/ title - 60%
- Research, development, experimentation, refinement and personal responses
- Essay
- **←_ComponenteTwo:** Externally Set project 15hour exam
 - ☐ ...What will I cover in A Level Photography?
 - ☐ ...How can I show my creativity with two practical activites?

ACTIVITY

https://www.youtube.com/watch?v=A7nj ZPbA7Y


You have 10 minutes to:

- Watch the video take notes!
- > In pairs share a camera
- ➤ Take a selection of images using light painting
- ➢ Be creative and think outside the box!





- ☐ ...What will I cover in A Level Photography?
- ...How can I show my creativity with two practical activites?





- ☐ ...What will I cover in A Level Photography?
- ☐ ...How can I show my creativity with two practical activites?

What is expected of you?

- ✓ Be on time always and at every lesson they all count!
- ✓ Be prepared with equipment, ideas and motivation!
- ✓ To plan and take lots of photographs
- ✓ To have your own ideas and inspirations there is no limit
- ✓ To work hard and always make progress
- ✓ To take responsibility for your own time management with support from the teacher
- To meet every deadline ensuring you never fall behind Learning objectives:
 - ☐ ...What will I cover in A Level Photography?
 - ☐ ...How can I show my creativity with two practical activites?

DURING THE SUMMER:

Every week of the holidays:

- Choose a different theme each week
- Take 10 images
- Select the best image from each At the end of the holidays:

Themes:

- Portraiture
- Documentary
- Nature
- Architecture
- Food
- Still life
- Movement
- Technology
- Gather your 8 most successful images
- Present them creatively in PowerPoint



- ...What will I cover in A Level Photography?
- ☐ ...How can I show my creativity with two practical activites?